

## design FLAMINIA DESIGN TEAM

## 2015

## PS62L Pass 62

## Countertop - wall hung basin 62 cm

• WITH OVERFLOW • ARRANGED FOR THREE HOLES TAP

Complements: Forty6 shelf (F6PS62)

Furniture BOX - depth. 50

Line taps basin: ONE - NOKÉ - SI - FOLD - X1 Line accessories: TWO - HOOP - NOKÉ - FOLD

Technical

Chrome siphon (SIFL/CR) - Telescopic chrome siphon (SIFL066)

accessories: Stop & Go drain (PLSG)

CERAMIC Stop & Go drain (PLCE)

Two piece set chrome tap filters (RF026)

Fixing kit for wall (9002)



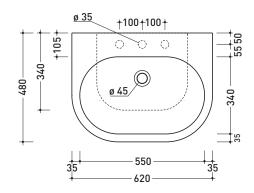
Package dim.

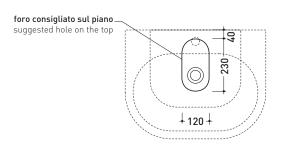
Weight 19 kg

Pz. Pallet nº 20

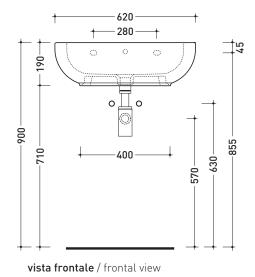
**( €** UNI EN 14688 - CL20

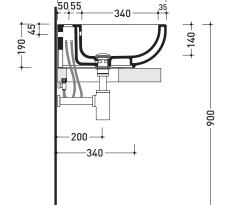
Dop-No14688





vista zenitale / zenital view





vista zenitale / zenital view

sezione longitudinale / section

sizes in mm

Please consider a 2% tolerance on indicated measurements

CERAMIC: glossy finish





